

e

E1/2

B

E'1

PIN DNE

INDICAT⊡R

6

D

○ 0.33 C

5 TIPS

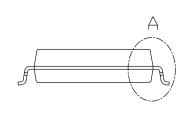


## SOIC5 (6) 3.65x8.80x2.55, 1.27P CASE 752AG ISSUE B

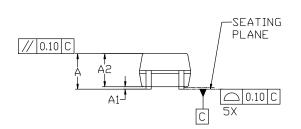
**DATE 24 JUL 2023** 



- A) THIS PACKAGE DOES NOT CONFORM TO ANY STANDARD.
- B) ALL DIMENSIONS ARE IN MILLIMETERS.
- C) DIMENSIONS ARE EXCLUSIVE OF BURRS, MOLD FLASH AND TIE BAR PROTRUSIONS
- D) DRAWING CONFORMS TO ASME Y14.5M-1994

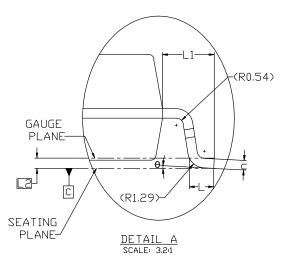


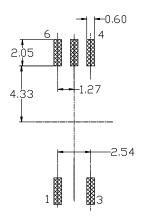
DIM	MILLIMETER			
DIM	MIN.	N□M.	MAX.	
Α			2,95	
A1	0.10	0.20	0.30	
A2	2.45	2.55	2.65	
b	0.31	0.41	0.51	
C	0.19	0.22	0.25	
D	3,55	3.65	3.75	
Ε	11.20	11.30	11.40	
E1	8,70	8.80	8,90	
E1/2	4.20 BSC			
е	1.27 BSC			
e1	2.54 BSC			
L	0.44	0.59	0.74	
L1	1.15	1.25	1.35	
L2	0.25 BSC			
θ	0°		8°	



e1

5X b-





LAND PATTERN RECOMMENDATION

\*FOR ADDITIONAL INFORMATION ON OUR PB-FREE STRATEGY AND SOLDERING DETAILS, PLEASE DOWNLOAD THE ON SEMICONDUCTOR SOLDERING AND MOUNTING TECHNIQUES REFERENCE MANUAL, SOLDERRM/D.

DOCUMENT NUMBER:	98AON13752G	Electronic versions are uncontrolled except when accessed directly from the Document Repository. Printed versions are uncontrolled except when stamped "CONTROLLED COPY" in red.		
DESCRIPTION:	SOIC5 (6) 3.65x8.80x2.55, 1.27P		PAGE 1 OF 1	

onsemi and ONSEMI are trademarks of Semiconductor Components Industries, LLC dba onsemi or its subsidiaries in the United States and/or other countries. onsemi reserves the right to make changes without further notice to any products herein. onsemi makes no warranty, representation or guarantee regarding the suitability of its products for any particular purpose, nor does onsemi assume any liability arising out of the application or use of any product or circuit, and specifically disclaims any and all liability, including without limitation special, consequential or incidental damages. onsemi does not convey any license under its patent rights nor the rights of others.