onsemi

Surface Mount Ultrafast Rectifier

ES1JFL

Features

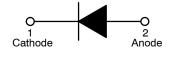
- Fast Switching Speed Maximum T_{rr} 35 ns
- Ultra Thin Profile Maximum Height of 1.08 mm
- Glass Passivated Junction
- UL Flammability 94V-0 Classification
- MSL 1
- Green Mold Compound
- These Devices are Pb–Free, Halogen Free Free and are RoHS Compliant

Specifications

Symbol	Parameter	Value	Unit
V _{RRM}	Repetitive Peak Reverse Voltage	600	V
V _{RMS}	RMS Voltage	420	V
V _{DC}	DC Blocking Voltage	600	V
I _{F(AV)}	Average Forward Current at $T_L = 120^{\circ}C$	1	А
I _{FSM}	Peak Forward Surge Current, 8.3 ms Single Half Sine-Wave at $T_L = 25^{\circ}C$	30	A
T _{J,} T _{STG}	Operating and Storage Temperature Range	–55 to +150	°C

ABSOLUTE MAXIMUM RATINGS (T_A = 25°C unless otherwise noted)

Stresses exceeding those listed in the Maximum Ratings table may damage the device. If any of these limits are exceeded, device functionality should not be assumed, damage may occur and reliability may be affected.







SOD-123F CASE 425AD

MARKING DIAGRAMS



Band Indicates Cathode

- = Binary Calendar Year Coding Scheme
- = Assembly Plant Code

&Y

&Z

E1J

- = Specific Device Code
- &G = Single Digit Weekly Data Code

ORDERING INFORMATION

See detailed ordering and shipping information on page 2 of this data sheet.

ES1JFL

THERMAL CHARACTERISTICS (T_A = 25°C unless otherwise noted)

Symbol	Characteristic	Value	Unit
$R_{\theta JA}$	Typical Thermal Resistance, Junction-to-Ambient (Note 1)	200	°C/W
$R_{\theta JC}$	Typical Thermal Resistance, Junction-to-Case (Note 2)	30	°C/W

1. Mounted on an FR4 PCB, single-sided copper, mini pad.

2. Mounted on an FR4 PCB, single-sided copper, with 10 cm x 10 cm copper pad area.

ELECTRICAL CHARACTERISTICS ($T_A = 25^{\circ}C$ unless otherwise noted)

Symbol	Parameter	Conditions	Min	Тур	Мах	Unit
V _F	Forward Voltage	I _F = 1 A	-	-	1.7	V
I _R	Reverse Current	V _R = 600 V	-	-	0.5	μA
		$V_{R} = 600 \text{ V}, \text{ T}_{A} = 100^{\circ}\text{C}$	-	-	10	
CJ	Capacitance	V _R = 4 V, f = 1.0 MHz	-	7	-	pF
T _{rr}	Reverse Recovery Time	I _F = 0.5 A, I _R = 1 A, I _{rr} = 0.25 A	-	22.55	35.00	ns

Product parametric performance is indicated in the Electrical Characteristics for the listed test conditions, unless otherwise noted. Product performance may not be indicated by the Electrical Characteristics if operated under different conditions.

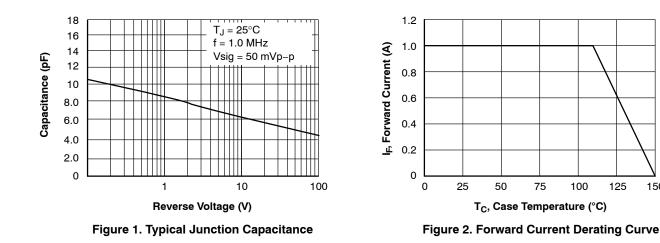
ORDERING INFORMATION

Part Number	Top Mark	Package	Shipping [†]
ES1JFL	E1J	SOD-123F (Pb-Free/Halogen Free)	3000 / Tape & Reel

+For information on tape and reel specifications, including part orientation and tape sizes, please refer to our Tape and Reel Packaging Specifications Brochure, BRD8011/D.

TYPICAL PERFORMANCE CHARACTERISTICS





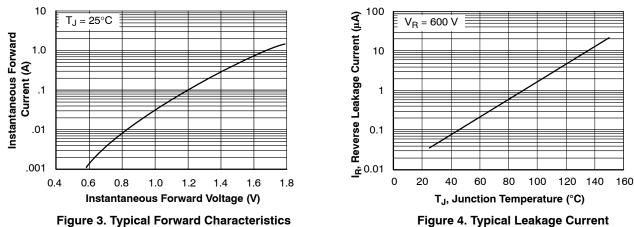
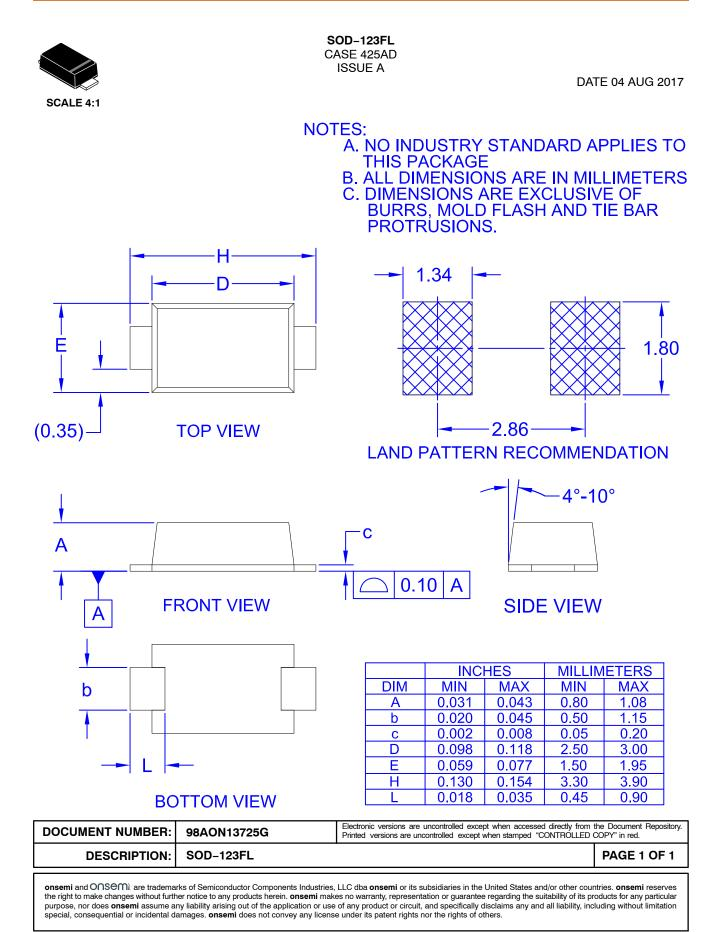


Figure 4. Typical Leakage Current vs. Junction Temperature

150







onsemi, ONSEMI, and other names, marks, and brands are registered and/or common law trademarks of Semiconductor Components Industries, LLC dba "onsemi" or its affiliates and/or subsidiaries in the United States and/or other countries. onsemi owns the rights to a number of patents, trademarks, copyrights, trade secrets, and other intellectual property. A listing of onsemi's product/patent coverage may be accessed at <u>www.onsemi.com/site/pdf/Patent_Marking.pdf</u>. onsemi reserves the right to make changes at any time to any products or information herein, without notice. The information herein is provided "as-is" and onsemi makes no warranty, representation or guarantee regarding the accuracy of the information, product features, availability, functionality, or suitability of its products for any particular purpose, nor does onsemi assume any liability arising out of the application or use of any product or circuit, and specifically disclaims any and all liability, including without limitation special, consequential or indental damages. Buyer is responsible for its products and applications using onsemi products, including compliance with all laws, regulations and safety requirements or standards, regardless of any support or applications information provided by onsemi. "Typical" parameters which may be provided in onsemi data sheets and/or specifications can and do vary in different applications and actual performance may vary over time. All operating parameters, including "Typicals" must be validated for each customer application by customer's technical experts. onsemi does not convey any license under any of its intellectual property rights nor the rights of others. onsemi products are not designed, intended, or authorized for use as a critical component in life support systems or any FDA Class 3 medical devices or medical devices with a same or similar classification. Buyer shall indemnify and hold onsemi and its officers, employees, subsidiaries, affiliates, and distributors harmless against all claims, costs,

ADDITIONAL INFORMATION

TECHNICAL PUBLICATIONS:

Technical Library: www.onsemi.com/design/resources/technical-documentation onsemi Website: www.onsemi.com

ONLINE SUPPORT: <u>www.onsemi.com/support</u> For additional information, please contact your local Sales Representative at <u>www.onsemi.com/support/sales</u>