## **ON Semiconductor**

## Is Now



To learn more about onsemi<sup>™</sup>, please visit our website at www.onsemi.com

onsemi and ONSEMI. and other names, marks, and brands are registered and/or common law trademarks of Semiconductor Components Industries, LLC dba "onsemi" or its affiliates and/or subsidiaries in the United States and/or other countries. onsemi owns the rights to a number of patents, trademarks, copyrights, trade secrets, and other intellectual property. A listing of onsemi product/patent coverage may be accessed at www.onsemi.com/site/pdf/Patent-Marking.pdf. onsemi reserves the right to make changes at any time to any products or information herein is provided "as-is" and onsemi makes no warranty, representation or guarantee regarding the accuracy of the information, product features, availability, functionality, or suitability of its products for any particular purpose, nor does onsemi assume any liability arising out of the application or use of any product or circuit, and specifically disclaims any and all liability, including without limitation special, consequential or incidental damages. Buyer is responsible for its products and applications using onsemi products, including compliance with all laws, regulations and safety requirements or standards, regardless of any support or applications information provided by onsemi. "Typical" parameters which may be provided in onsemi data sheets and/ or specifications can and do vary in different applications and actual performance may vary over time. All operating parameters, including "Typicals" must be validated for each customer application by customer's technical experts. onsemi does not convey any license under any of its intellectual property rights nor the rights of others. onsemi products are not designed, intended, or authorized for use as a critical component in life support systems or any FDA Class 3 medical devices or medical devices with a same or similar classification in a foreign jurisdiction or any devices intended for implantation in the human body. Should Buyer purchase or use onsemi products for any such unintended or unauthorized application,

## PCFG60T120SQF

# Product Preview

# **IGBT Die**

Trench Ultra Field Stop IGBT Die optimized for UPS and Solar applications.

#### **Features**

- Extremely Efficient Trench with Field Stop Technology
- Low V<sub>CE(sat)</sub> Loss Reduces System Power Dissipation
- Optimized for High Speed Switching

## **Typical Applications**

- Solar Inverters
- UPS Systems

#### **MAXIMUM RATINGS**

Parameter	Symbol	Value	Unit
Collector-Emitter Voltage, T <sub>J</sub> = 25°C	$V_{CE}$	1200	V
DC Collector Current, limited by max T <sub>J(max)</sub>	Ic	(Note 1)	Α
Pulsed Collector Current (Note 2)	I <sub>C, pulse</sub>	240	Α
Gate-Emitter Voltage	$V_{GE}$	±20	V
Operating Junction Temperature	$T_J$	-55 to +175	°C

Stresses exceeding those listed in the Maximum Ratings table may damage the device. If any of these limits are exceeded, device functionality should not be assumed, damage may occur and reliability may be affected.

1. Depending on thermal properties of assembly.

- 2.  $T_{pulse}$  limited by  $T_{jmax}$ , 10  $\mu s$  pulse,  $V_{GE}$  = 15 V.

#### **MECHANICAL DATA**

Parameter	Value	Unit	
Die Size	5640 x 5640	μm²	
Emitter Pad Size	See die layout	μm²	
Gate Pad Size	405 x 660	μm²	
Die Thickness	112	μm	
Wafer Size	150	mm	
Top Pad Metal	5 μm AlCu		
Back Metal	2 μm AlTiNiAg		
Passivation	1.5 μm HR NIT		
Max possible chips per wafer	440		
Reject Ink dot size	25 mils		
Recommended storage environment: In original container, in dry nitrogen, or temperature of 18–28°C, 30–65% RH	Type: Sawn wafer on tape. Storage time: <3 months		

### **ORDERING INFORMATION**

Device	Inking?	Shipping
PCFG60T120SQF	Yes	Sawn Wafer on Tape

This document contains information on a product under development. ON Semiconductor reserves the right to change or discontinue this product without notice.

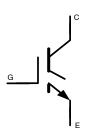


## ON Semiconductor®

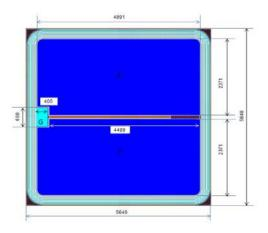
www.onsemi.com

 $V_{CE} = 1200 V$  $I_C$  = Limited by  $T_{J(max)}$ 

#### **IGBT DIE**



## **DIE OUTLINE**



## PCFG60T120SQF

**ELECTRICAL CHARACTERISTICS** ( $T_J = 25^{\circ}C$ , unless otherwise specified)

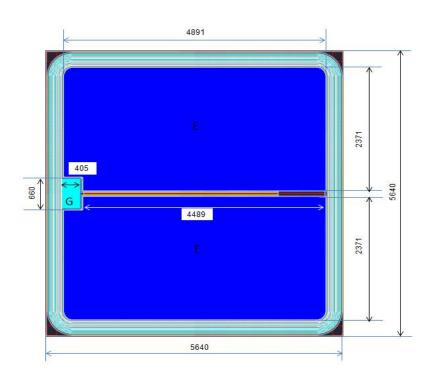
, -						
Parameter	Test Conditions	Symbol	Min	Тур	Max	Units
STATIC CHARACTERISTICS						
Collector-Emitter Breakdown Voltage	$V_{GE} = 0 \text{ V}, I_{C} = 500 \mu A$	V <sub>(BR)CES</sub>	1200	-	-	V
Collector-Emitter Saturation Voltage	V <sub>GE</sub> = 15 V, I <sub>C</sub> = 60 A, T <sub>J</sub> = 25°C	V <sub>CE(sat)</sub>	-	1.7	1.95	V
Gate-Emitter Threshold Voltage	$V_{GE} = V_{CE}$ , $I_C = 400 \mu A$	V <sub>GE(TH)</sub>	4.5	5.5	6.5	V
Collector-Emitter Cutoff Current	V <sub>GE</sub> = 0 V, V <sub>CE</sub> = 1200 V, T <sub>J</sub> = 25°C	I <sub>CES</sub>	-	-	400	μΑ
Gate Leakage Current	V <sub>GE</sub> = ±20 V, V <sub>CE</sub> = 0 V	I <sub>GES</sub>	-	-	±200	nA

#### **DYNAMIC CHARACTERISTICS**

Input Capacitance		C <sub>ies</sub>	-	7280	-	pF
Output Capacitance	$V_{CE} = 20 \text{ V}, V_{GE} = 0 \text{ V},$ f = 1 MHz	C <sub>oes</sub>	-	198	-	
Reverse Transfer Capacitance		C <sub>res</sub>	-	113	-	
Gate Charge Total		Qg	-	318	-	nC
Gate-Emitter Charge	$V_{CE} = 600 \text{ V}, V_{GE} = 15 \text{ V},$ $I_{C} = 60 \text{ A}$	Q <sub>ge</sub>	-	61	-	
Gate-Collector Charge		Q <sub>gc</sub>	-	153	-	

Product parametric performance is indicated in the Electrical Characteristics for the listed test conditions, unless otherwise noted. Product performance may not be indicated by the Electrical Characteristics if operated under different conditions.

## **DIE LAYOUT**



E = Emitter Pad G = Gate Pad All dimensions in μm

#### PCFG60T120SQF

ON Semiconductor and in are trademarks of Semiconductor Components Industries, LLC dba ON Semiconductor or its subsidiaries in the United States and/or other countries. ON Semiconductor owns the rights to a number of patents, trademarks, copyrights, trade secrets, and other intellectual property. A listing of ON Semiconductor's product/patent coverage may be accessed at <a href="https://www.onsemi.com/site/pdf/Patent-Marking.pdf">www.onsemi.com/site/pdf/Patent-Marking.pdf</a>. ON Semiconductor reserves the right to make changes without further notice to any products herein. ON Semiconductor makes no warranty, representation or guarantee regarding the suitability of its products for any particular purpose, nor does ON Semiconductor assume any liability arising out of the application or use of any product or circuit, and specifically disclaims any and all liability, including without limitation special, consequential or incidental damages.

Buyer is responsible for its products and applications using ON Semiconductor products, including compliance with all laws, regulations and safety requirements or standards, regardless of any support or applications information provided by ON Semiconductor. "Typical" parameters which may be provided in ON Semiconductor data sheets and/or specifications can and do vary in different applications and actual performance may vary over time. All operating parameters, including "Typicals" must be validated for each customer application by customer's technical experts. ON Semiconductor does not convey any license under its patent rights nor the rights of others. ON Semiconductor products are not designed, intended, or authorized for use as a critical component in life support systems or any FDA Class 3 medical devices or medical devices with a same or similar classification in a foreign jurisdiction or any devices intended for implantation in the human body. Should Buyer purchase or use ON Semiconductor products for any such unintended or unauthorized application, Buyer shall indemnify and hold ON Semiconductor and its officers, employees, subsidiaries, affiliates, and distributors harmless against all claims, costs, damages, and expenses, and reasonable attorney fees arising out of, directly or indirectly, any claim of personal injury or death associated with such unintended or unauthorized use, even if such claim alleges that ON Semiconductor was negligent regarding the design or manufacture of the part. ON Semiconductor is an Equal Opportunity/Affirmative Action Employer. This literature is subject to all applicable copyright laws and is not for resale in any manner.

### **PUBLICATION ORDERING INFORMATION**

#### LITERATURE FULFILLMENT:

Literature Distribution Center for ON Semiconductor 19521 E. 32nd Pkwy, Aurora, Colorado 80011 USA Phone: 303-675-2175 or 800-344-3860 Toll Free USA/Canada Fax: 303-675-2176 or 800-344-3867 Toll Free USA/Canada Email: orderlit@onsemi.com

N. American Technical Support: 800-282-9855 Toll Free

Europe, Middle East and Africa Technical Support: Phone: 421 33 790 2910

ON Semiconductor Website: www.onsemi.com

Order Literature: http://www.onsemi.com/orderlit

For additional information, please contact your local Sales Representative