ON Semiconductor

Is Now

Onsemi

To learn more about onsemi[™], please visit our website at <u>www.onsemi.com</u>

onsemi and ONSEMI. and other names, marks, and brands are registered and/or common law trademarks of Semiconductor Components Industries, LLC dba "onsemi" or its affiliates and/or subsidiaries in the United States and/or other countries. onsemi owns the rights to a number of patents, trademarks, copyrights, trade secrets, and other intellectual property. A listing of onsemi product/patent coverage may be accessed at www.onsemi.com/site/pdf/Patent-Marking.pdf. onsemi reserves the right to make changes at any time to any products or information herein, without notice. The information herein is provided "as-is" and onsemi makes no warranty, representation or guarantee regarding the accuracy of the information, product factures, availability, functionality, or suitability of its products for any particular purpose, nor does onsemi assume any liability arising out of the application or use of any product or circuit, and specifically disclaims any and all liability, including without limitation special, consequential or incidental damages. Buyer is responsible for its products and applications using onsemi products, including compliance with all laws, regulations and asfety requirements or standards, regardless of any support or applications information provided by onsemi. "Typical" parameters which may be provided in onsemi data sheets and/or by customer's technical experts. onsemi products and actal performance may vary over time. All operating parameters, including "Typicals" must be validated for each customer application by customer's technical experts. onsemi products are not designed, intended, or authorized for use as a critical component in life support systems or any FDA Class 3 medical devices or medical devices with a same or similar classification in a foreign jurisdiction or any devices intended for implantation in the human body. Should Buyer purchase or use onsemi products for any such unintended or unauthorized application, Buyer shall indemnify and hold onsemi and its officers, employees, subsidiari

DAB L-band Amplifier Using the MCH4015

Application Note



Overview

This application note explains about ON Semiconductor's MCH4015 which is used as a Low Noise Amplifier (LNA) for DAB (Digital Audio Broadcast).

The MCH4015 is a silicon bipolar transistor best suited for high-frequency applications which is assembled in the 4-pin surface mount package. For information about the performance, please refer to the datasheet of this product.

Since the evaluation board is adjusted to achieve optimal performance in L-band (1452 MHz to 1492 MHz), the product can provide 15.5dB gain and 1.54dB noise figure.

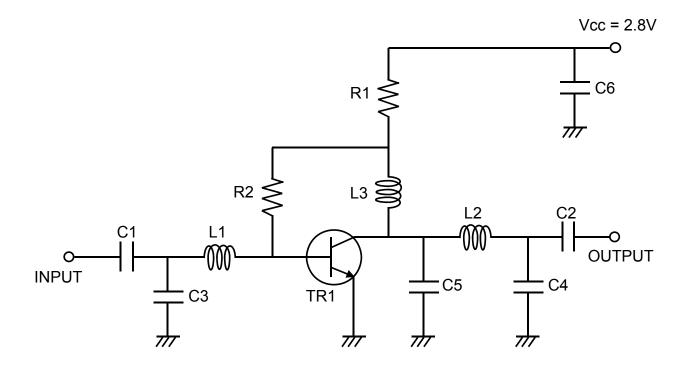
A standard material FR4 is used for the printed circuit board (PCB). Please note that the losses of the PCB and the SMA connector are not excluded from the noise figure.

■Summary of Data


Ta = 25 °C, Input Power = -40 dBm

Parameter	Symbol	Condition		Result		Unit
DC Voltage	Vcc		2.6	2.8	3.0	V
DC Current	lcc		8.5	9.4	10.3	mA
	Gp1	f = 1452 MHz	15.5	15.6	15.8	dB
Gain	Gp2	f = 1472 MHz	15.4	15.5	15.7	dB
	Gp3	f = 1492 MHz	15.3	15.4	15.5	dB
	NF1	f = 1452 MHz	-	1.52	-	dB
Noise Figure	NF2	f = 1472 MHz	-	1.54	-	dB
	NF3	f = 1492 MHz	-	1.62	-	dB
Input Return Loss	RLin1	f = 1452 MHz	11.7	12.1	12.6	dB
	RLin2	f = 1472 MHz	11.6	11.9	12.2	dB
	RLin3	f = 1492 MHz	11.4	11.5	11.6	dB
	RLout1	f = 1452 MHz	11.0	11.3	11.7	dB
Output Return Loss	RLout2	f = 1472 MHz	12.0	12.5	12.9	dB
	RLout3	f = 1492 MHz	12.9	13.5	13.9	dB
	ISL1	f = 1452 MHz	19.9	20.5	20.7	dB
Isolation	ISL2	f = 1472 MHz	19.9	20.3	20.6	dB
	ISL3	f = 1492 MHz	19.9	20.3	20.6	dB
Gain 1dB Compression Input Power	Pin1dB	f = 1472 MHz	-	-10	-	dBm
Input 3rd Order Intercept Point	IIP3	f1 = 1472 MHz f2 = 1473 MHz Pin = -30 dBm	-	0	-	dBm

■Circuit Design



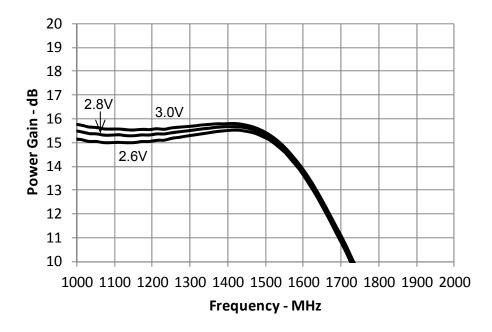
■Evaluation Board



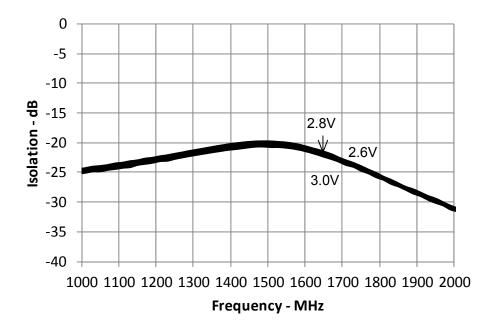
■Bill of Materials

Item	Symbol	Value	Manufacturer	Size
Bip-Tr	TR1	MCH4015	ON Semiconductor	SC82
Capacitor	C1,C2	100 pF	TAIYOYUDEN	1005
	C3,C4	3 pF	TAIYOYUDEN	1005
	C5	1.6 pF	Murata GQM1884C2A1R6CB01	1608
	C6	0.1 uF	TAIYOYUDEN	1608
Resistor	R1	56 Ω	Various	1608
	R2	22 kΩ	Various	1608
Inductor	L1	1.8 nH	TOKO LL1005-FHL1N8S	1005
	L2	3.9 nH	TOKO LL1005-FHL3N9S	1005
	L3	33 nH	TOKO LL1005-FHL33NJ	1005
Material	-	FR4	-	24.5x12.7mm

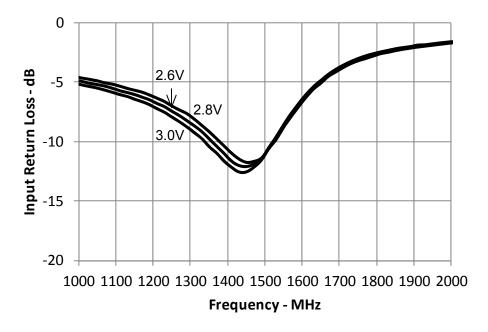
■Power Gain



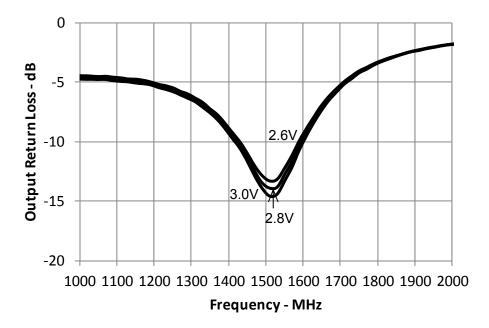
■Isolation



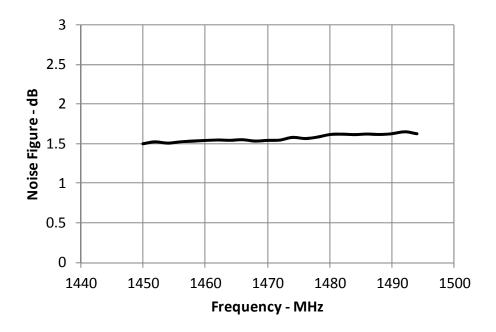
∎Input Return Loss



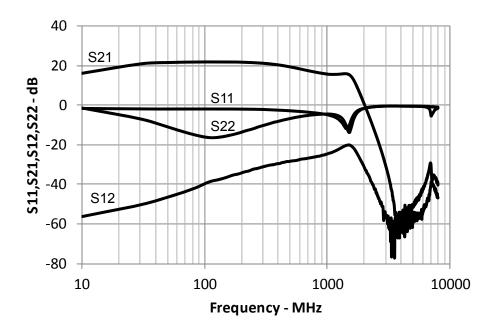
■Output Return Loss



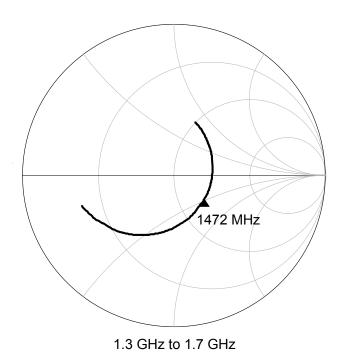
■Noise Figure



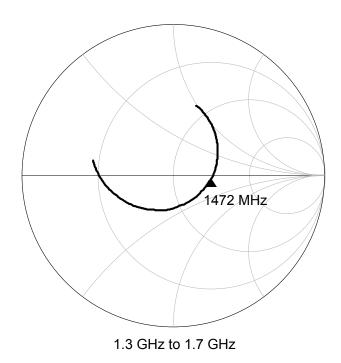
■S11, S21, S12, S22 Wide Span



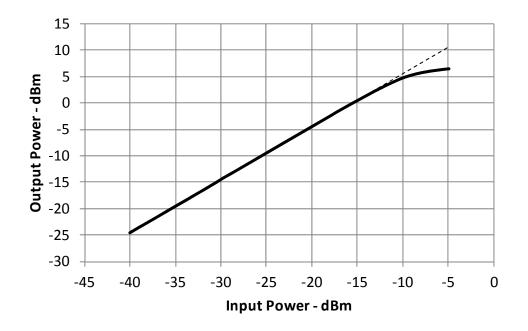
■Smith Chart Input Return Loss



Smith Chart Output Return Loss

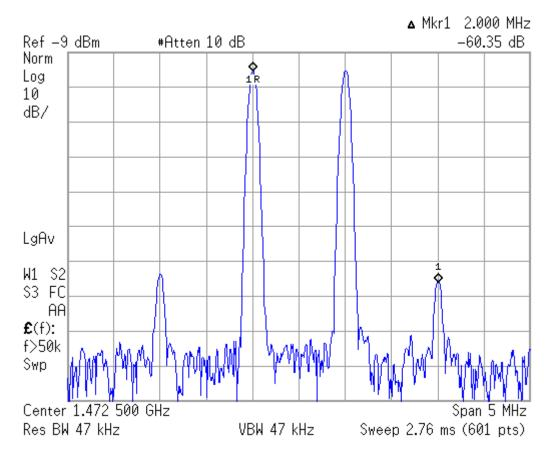


■Gain 1dB Compression Point



Input 3rd Order Intercept Point





ON Semiconductor and the ON logo are registered trademarks of Semiconductor Components Industries, LLC (SCILLC). SCILLC owns the rights to a number of patents, trademarks, copyrights, trade secrets, and other intellectual property. A listing of SCILLC's product/patent coverage may be accessed at www.onsemi.com/site/pdf/Patent-Marking.pdf. SCILLC reserves the right to make changes without further notice to any products herein. SCILLC makes no warranty, representation or guarantee regarding the suitability of its products for any particular purpose, nor does SCILLC assume any liability arising out of the application or use of any product or circuit, and specifically disclaims any and all liability, including without limitation special, consequential or incidental damages. "Typical" parameters which may be provided in SCILLC data sheets and/or specifications can and do vary in different applications and actual performance may vary over time. All operating parameters, including "Typicals" must be validated for each customer application by customer's technical experts. SCILLC does not convey any license under its patent rights nor the rights of others. SCILLC products are not designed, intended, or authorized for use as components in systems intended for surgical implant into the body, or other applications intended to support or sustain life, or for any other application in which the failure of the SCILLC product could create a situation where personal injury or death may occur. Should Buyer purchase or use SCILLC products for any such unintended or unauthorized application, Buyer shall indemnify and hold SCILLC and its officers, employees, subsidiaries, affiliates, and distributors harmless against all claims, costs, damages, and expenses, and texpenses, and texpenses, and expenses, and texpenses, and servense or unauthorized use, even if such claim alleges that SCILLC was negligent regarding the design or manufacture of the part. SCILLC is an Equal Opportunity/Affirmative Action Employer. This literature is subje