ON Semiconductor

Is Now



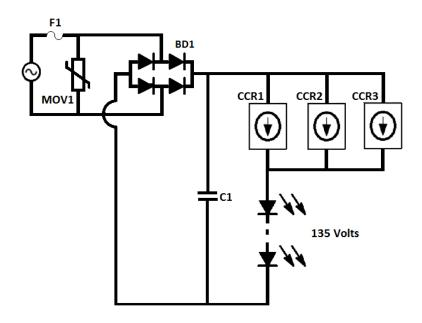
To learn more about onsemi[™], please visit our website at www.onsemi.com


onsemi and ONSEMI. and other names, marks, and brands are registered and/or common law trademarks of Semiconductor Components Industries, LLC dba "onsemi" or its affiliates and/or subsidiaries in the United States and/or other countries. onsemi owns the rights to a number of patents, trademarks, copyrights, trade secrets, and other intellectual property. A listing of onsemi product/patent coverage may be accessed at www.onsemi.com/site/pdf/Patent-Marking.pdf. onsemi reserves the right to make changes at any time to any products or information herein is provided "as-is" and onsemi makes no warranty, representation or guarantee regarding the accuracy of the information, product features, availability, functionality, or suitability of its products for any particular purpose, nor does onsemi assume any liability arising out of the application or use of any product or circuit, and specifically disclaims any and all liability, including without limitation special, consequential or incidental damages. Buyer is responsible for its products and applications using onsemi products, including compliance with all laws, regulations and safety requirements or standards, regardless of any support or applications information provided by onsemi. "Typical" parameters which may be provided in onsemi data sheets and/ or specifications can and do vary in different applications and actual performance may vary over time. All operating parameters, including "Typicals" must be validated for each customer application by customer's technical experts. onsemi does not convey any license under any of its intellectual property rights nor the rights of others. onsemi products are not designed, intended, or authorized for use as a critical component in life support systems or any FDA Class 3 medical devices or medical devices with a same or similar classification in a foreign jurisdiction or any devices intended for implantation in the human body. Should Buyer purchase or use onsemi products for any such unintended or unauthorized application,



Low Cost Direct 120 VAC LED Lighting Circuit

Application	Input Voltage	Topology	Output Power	Input Power	Efficiency
LED Lighting, AC	110 to 130 Vac	Direct	7.7 W	9.1 W	84.7 %





Key Features

- · All surface mount components; no hand assembly of components is required
- High power factor and efficiency
- Extremely low BOM cost

Circuit Performance Data

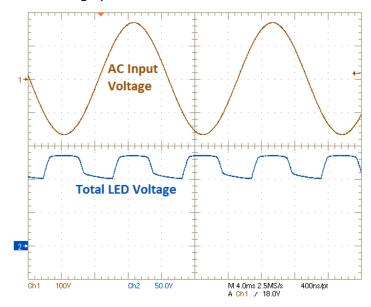
Specification	110 V _{AC}	120 V _{AC}	130 V _{AC}	
I _{RMS(out)} (mA)	76.2	84.1	85.6	
Power Factor	0.860	0.900	0.927	
THD _{Total} (I _{RMS} , %)	59.2	48.3	40.3	
Input Power (W)	7.25	9.13	10.38	
LED Power (W)	6.51	7.73	8.22	
Efficiency (%)	89.8	84.7	79.2	

DN05097/D

Circuit Operation

This is a simple LED lighting circuit for 120 V operation. The circuit will operate best with an LED voltage of 130 to 135 V. Therefore, any LEDs may be chosen as long as this requirement is satisfied. In order to adjust for different power levels it is recommended to use parallel combinations of the 20, 30, and 50 mA CCRs, whose part numbers are NSIC2020JB, NSIC2030JB, and NSIC2050JB respectively.

In normal operation the maximum voltage that appears across the Constant Current Regulator (CCR) is approximately the peak AC input voltage (120 Vac (rms) has a 169.4 V peak) minus the total LED voltage (136 with the 44 Samsung LEDs). This gives a CCR voltage of approximately 169.4 - 136 = 33 V. The NSIC20x0JB devices are all rated for 120 V. Therefore the circuit is capable of blocking voltages above 250 V. However, an MOV is provided for additional overvoltage protection.



The circuit is operating with an AC Input Voltage of 120 Vac (rms). Total LED voltage is approximately 136 V.

Bill of Materials

Designator	Quantity	Description	Value	Tolerance	Footprint	Manufacturer	Manufacturer Part Number	Substitution Allowed
U1	1	Bridge Rectifier	600 V	N/A	TO-269AA	Vishay	MB6S-E3/80	Yes
Connectors	2	SMD	N/A	N/A	SMD	AVX	AVX 709296001002006	No
C1	1	Capacitor SMD	10nF, 500 V	20%	1206	Any	Any	Yes
CCR1, CCR3	2	Constant Current Regulator SMD	120V, 50mA	15%	SMB	ON Semiconductor	NSIC2050JB	No
CCR2	1	Constant Current Regulator SMD	120V, 20mA	15%	SMB	ON Semiconductor	NSIC2020JB	No
F1	1	Fuse SMD	1.5A, 250V	N/A	2-SMD	Littelfuse	044301.5DR	Yes
L1-L44	44	SMD LED	3V	N/A	SMD	Samsung	SPMWHT541MD5WA T0S3	Yes
M1	1	Varistor SMD	198V, 250A	N/A	2-SMD	Littelfuse	V220CH8T	Yes

